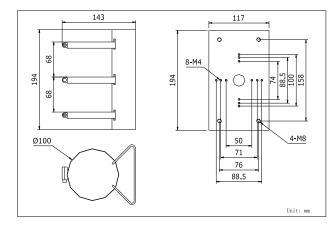
# DS-1215ZJ

Vertical Pole Mount Bracket

#### Features:

- For pole mounting
- The clasp is made of stainless steel

#### Dimension:

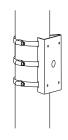


## Installation Step:

- Contrarotate the rotary knob and open the clamp
- ② Thread the clamp through the hole of mounting board
- ③ Clasp the clamp around the pole and rotate the rotary knob clockwise for tightening

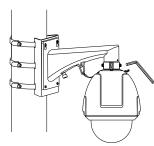


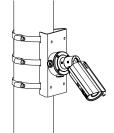




A: Rotary knob

This bracket can be used with some wall mount bracket to realize vertical pole mount, which is as followed:





Note: The actual bracket may vary from the picture above.



# Order Model:

DS-1215ZJ

#### Parameter:

Model	DS-1215ZJ
Parameter	Vertical Pole Mount Bracket
Appearance	Hikvision White
Range of	It can be used with some wall mount bracket
Application	Diameter of clamp: Φ67mm-Φ127mm
Dimension	117×143×194mm
Weight	1205g

### Notice:

- The site of screw hole should be noticed when using with wall mount bracket
- Load capacity of pole should be more than 3 times the weight of camera and bracket
- Load capacity of clamp is 10KG